



Environmental Product Declaration

In accordance with EN 15804:2012+A2:2019 and ISO 14025

Solar Gard[®] GraffitiGard 4PLUS

Date of issue: 2023-04-12 Validity: 5 years Date of validity: 2028-04-11 Scope of the EPD®: Europe and MEA/India Version: 1

Programme: The International EPD® System, www.environdec.com Programme operator: EPD International AB Registration number S-P-06668

An EPD should provide current information and may be updated if conditions change. The stated validity is therefore subject to the continued registration and publication at www.environdec.com.



1. General Information

Manufacturer:	Saint-Gobain Solar Gard LLC, 4540 Viewridge Ave CA 92123 San Diego USA
Programme used:	International EPD System http://www.environdec.com/
EPD registration number/ declaration number:	S-P-06668
PCR identification:	EN 15804:2012+A2:2019 Sustainability of construction works – Environmental product declaration - core rules for the product category of construction product and The International EPD® System PCR 2019:14 version 1.11 for Construction products
Site of manufacture:	San Diego Plant
Owner of the declaration:	Saint-Gobain Innovative Materials Belgium SA / Solar Gard Karreweg 18, 9870, Zulte, Belgium
Product / product family name and manufacturer represented:	Solar Gard® GraffitiGard 4PLUS film manufactured in San Diego - in total 3 products
Reference Product:	GraffitGard 4PLUS (supplied as roll with dimensions 150 cm wide and 30,5 m long)
UN CPC code:	36920 – Articles of Plastic n.e.c.
Declaration issued:	2023-04-12 Valid until: 2028-04-11
Demonstration of verification:	An independent verification of the declaration was made, according to ISO 14025:2010. This verification was external and conducted by the following third party based on the PCR mentioned above.
EPD Prepared by:	Peter Staelens (Solar Gard) and Patricia Jimenez Diaz (Saint-Gobain LCA central team)
Contact:	Peter.Staelens@saint-gobain.com and Patricia.JimenezDiaz@saint-gobain.com
The declared unit is:	1m ² of installed window film
Declaration of Hazardous substances:	(Candidate list of Substances of Very High Concern): none
Geographical scope of the EPD :	Europe and MEA/India

Programme: The international EPD [®] System									
Adress:	EPD [®] International AB Box 210 60 SE-100 31 Stockholm Sweden								
Website: www.environdec.com									
E-mail:	info@environdec.com								
Product category rules (PCR): PCR 2019:14 Construction Products, version 1.1 PCR review was conducted by: El Comité Técnico del Sistema Internacional EPD© President: Claudia A. Peña. Contact via info@environdec.com									
Independent third-party v	erification of the declaration and data, according to ISO 14025:2006:								
Independent third-party v									

Procedure for follow-up of data during EPD validity involves third part verifier:

Yes 🛛 No

The intended use of this EPD is for B2B communication.

The EPD owner has the sole ownership, liability, and responsibility for the EPD. EPDs within the same product category but from different programs may not be comparable. EPDs of construction products may not be comparable if they do not comply with EN 15804:2012 + A2:2019. For further information about comparability, see EN 15804:2012 + A2:2019 and ISO 14025.

2. Company Information

Introduction to the Saint-Gobain Group

Saint-Gobain's purpose is "Making the World a Better Home". With this purpose, the Saint-Gobain Group takes on the ambition to improve everyone's lives by making the planet a fairer, more harmonious and sustainable living space. Through its business model generally and its solutions in particular, Saint-Gobain has a tangible impact on the life of each individual, their environment and their way of working, caring for themselves and getting around.

The Group's purpose is the link between the infinitely small unit of each person's living space and the infinitely large one of our shared home: the planet.



By committing to protect health and promote well-being, the Saint-Gobain Group affirms its desire to take action to maximize its positive impact and to avoid or to minimize any potential negative footprint related to its activity. With regard to its employees, this involves promoting a healthy working environment and taking action to protect their health.

With regard to customers and end users, this involves, in particular, ensuring the safe use of its solutions. With regard to local residents and communities around the Group's sites, this involves complying with applicable regulations and striving to go beyond them, collaborating with local public health agencies, or participating in the social development of communities.

History of the Saint-Gobain Group

PRODUCTION 800 INDUSTRIAL SITES AROUND THE WORLD





START-UP 50 AGREEMENTS SIGNED IN 2021 Saint-Gobain was founded in 1665 by Louis XIV, under the name of the "Royal Manufacture of Mirrors", in order to put an end to the technological and commercial supremacy of the Republic of Venice in the manufacturing of mirrors. Throughout the 19th century, the "Compagnie de Saint-Gobain" became a limited company and diversified its activities into sectors such as chemicals, glass products and the automotive industry. It quickly expanded into international markets, establishing itself in the United States in 1829, Germany in 1858, Italy in 1888 and Spain in 1905.

In 1970, the Group invested heavily in research and development, withdrew from its chemical activities and merged with Pont-à-Mousson, created in 1856 and specialized in cast iron pipes.

In 1982 Saint-Gobain was nationalized. But only for a short period: in 1986 Saint-Gobain was again privatized and this was a huge popular success as 1,500,000 shareholders subscribed to the operation.

In 1990, through the acquisition of NORTON $^{\circ}$, the Group doubled its presence in the United States, opening up new markets and enabling it to develop its knowhow.

In 2007, Saint-Gobain started to focus its strategy on sustainable housing, while continuing to serve many industrial markets and, thanks to its numerous locations, continued to expand in emerging countries.

2023, the Saint-Gobain Group has a commercial and/or manufacturing presence in approximately 75 countries.



Saint-Gobain Products and Solutions

Saint-Gobain provides construction and renovation solutions for both residential and commercial buildings. These solutions meet the needs of professional and private customers both in terms of building interiors and the distribution of spaces and building envelope.

For its customers in mobility markets, Saint-Gobain produces glazing that provides daily safety and comfort for motorists, but also for the aeronautical and rail sectors, the maritime sector and industrial vehicles. The Group also offers solutions to improve the performance of electric vehicles (energy efficiency, well-being, safety and connectivity), distributes replacement automotive glazing on the independent market, designs and supplies bearings and tolerance rings.

Saint-Gobain also offers high-performance technological solutions such as airborne and ground radomes.

For all its industrial customers, and notably for the construction industry, Saint-Gobain draws on its technological competencies (materials science, formulation, design of glass applications, ceramics, abrasive solutions, performance polymers and fiberglass) and its expertise in multiple cutting-edge applications that use the particular properties of its materials (resistance to high temperatures, abrasion, chemical stability, surface properties, etc.).

Many solutions are co-developed with customers, notably in high-performance plastics and refractories for metallurgy or the glass industry.

Due to the extensive portfolio of products and solutions in a wide range of segments there are many brands under the Saint-Gobain umbrella.



Solar Gard

Solar Gard builds on nearly 50 years of experience in the development and production of window films and has a presence in over 90 countries.

Solar Gard is a world leader in patented technologies for solar control and protective window film for both residential and commercial buildings, vehicles and public transport.

In 2011 Solar Gard became a part of Saint-Gobain as the "Thin Films" division. This allowed to cross-leverage sputtering technology that is used both for producing window films and low-E coatings on glass. In addition the integration created important synergies within the renovation and upgrade offering as well as in the mobility segment.

Solar Gard Products and Solutions

The Solar Gard architectural solar films provide solutions for upgrading and enhancing the performance of existing glass and facades of homes and commercial buildings thus improving both winter and summer thermal comfort, increasing visual comfort and reducing the need for cooling.

Solar Gard Decorative films are available in a variety of styles and opacities to help enhance any glazing system to create unique, functional and attractive spaces needing privacy or sophistication. The series includes bird-control options to cost-effectively distinguish the glass to birds, preventing deadly collisions and promoting sustainability.

The Solar Gard architectural safety films provide solutions for enhancing safety and security of existing glass and glass facades across all segments and reduces the risks of passengers, residents, employees being hurt by shreds of broken glass in the case of an explosion or any glass breakage and increases the level of protection in case of intrusion.

Solar Gard Anti-graffiti films are applied as sacrificial surface protection of surfaces against scratches, graffiti, etching, etc., be it glass or metal surfaces, in buildings but also in trains, trams.

In concrete terms Solar Gard Solutions help to:

- Reduce energy consumption with a payback time of up to 3 years.
- Improve the comfort of the indoor climate and make if much more pleasant.
- Introduce sustainable solutions in the context of LEED/BREEAM or HQE label.
- Increase occupants wellbeing and productivity.
- Protect people from broken glass in the event of an accident, explosion or aggression.
- Secure a building against burglary/intrusion.
- Protect occupants against dangerous UVA and UVB radiation with an equivalent SPF of > 285.
- Protect an interior, museum or shop against fading and the negative consequences of UV-radiation.





3. Sustainability

CO₂ EMISSIONS

REDUCTION FROM 2017 TO 2021*

WITHDRAWALS AVOIDED OF NON-EXTRACTED

VIRGIN RAW MATERIALS

RESPONSIBLE PURCHASING

OF PURCHASES COVERED BY THE

SUPPLIERS' CHARTER**

The Group have also adopted the target of reducing our Scope 3 (up and downstream from our operations) emissions by 16% by 2030 measured against the 2017 base line.

The Group also continues to reduce the water usage across all its sites and more in particular the Group is putting actions in place to reduce the water discharge by 80% vs the 2016 base line.

Also the sites in San Diego where the Solar Gard products are produced and the site in Belgium from which most products are supplied to Europe are working towards the Groups' targets.

Sustainability is a long standing commitment for Saint-Gobain.

"Making the world a better home," is the most precious of headings for Saint-Gobain to follow.

Saint-Gobain is a multi-local organization, driven by the global aim of working each day to make the world a more beautiful and more sustainable place to live. It is reflected in the design and manufacture of solutions which are key ingredients in the well-being of each and the future of all, while taking care of the planet at the same time.

In addition to the multiple actions that have been implemented over the past years across Saint-Gobain sites world-wide, Saint-Gobain has set in 2021 an ambitious target of Carbon neutrality by 2050

In this roadmap, 2030 is an intermediate but crucial stage. The Group is committed to reducing by then its direct and indirect CO2 emissions by 66% compared to 2017. In doing so, Saint-Gobain will make no concession toward the excellence of our products or our competitiveness.

Each year through to 2030, around €100 million is being reserved annually for industrial investments and research & development to reach these targets.







4. Product description and use

This Environmental Product Declaration (EPD^{*}) describes the environmental impact of 1 m² of installed **GraffitiGard 4PLUS.**

Anti-graffiti films are applied as sacrificial surface protection of surfaces against scratches, graffiti, etching etc.. be it glass or metal surfaces, in buildings but also in trains, trams. Anti-graffiti films come different thicknesses resulting in different levels of protection against mechanical damage.

The product warranty for years; for the anti-graffiti films the **warranty period is 5 years**. (*) The expected average service life longer provided when the specified conditions for installation, use and maintenance are followed, but important to consider that the product is a sacrificial surface protection and therefore is meant to be peeled-off and/or replaced in case of vandalism, graffiti or damage in general.

The products covered in this EPD can be obtained in different dimensions, more in particular in different widths, (namely: 0,91 m wide, 1.22 m wide, 1.50 m wide).

The width of 1.52 m (=60") is a representative average and used as basis for the EPD.

As to the length: 100 ft (or 30,5 m) is the standard length. In some cases products with longer length are supplied (eg: 165 ft (50 m) or several custom-lengths) but these are in the same packaging as the standard 100 ft rolls. Hence, also for these products the reference is representative.

The reference product

In total this EPD covers 3 films: the standard 4 layer GraffitiGard 4PLUS and the anti-microbial version GraffitiGard 4PLUS AM.

The reference product for the group of products covered in this EPD is Solar Gard **GraffitiGard 4PLUS** (supplied as roll of 1.52 m (60") wide and 30.5 m (100 ft) long).

Product classification

The products are classified according to ICS under 83.140.10 "Films and sheets" and according to Central Product Classification (CPC), United Nations, New York, 2015 under section "Self-adhesive plates, sheets, film, foil, tape, strip and other flat shapes, of plastics" 3919 (HS 2007) resp. 36920 (CPC2), 2220 (ISIC 4).

Table 1 gives an overview of the product references covered in this EPD.

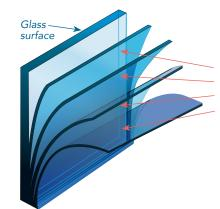
The Solar Gard Graffitgard 4PLUS is a multilayer films consisting of 4 layers of clear PET. Each layer is 100 µm

Product description and performance

thick and separated from the other layer by a removable adhesive.

The functionality of the product is surface protection whereby layers can be peeled off in the case of damage or vandalism thus reducing the need for complete replacement.

Both films reject more than 99% of the damaging UV rays.



Stack of 4 clear polyester films 100 µm each with opticaly clear removable adhesive and special anti-graffiti hardcoat

Table 1

List of the solar window film products covered in this EPD. The table contains the commercial names and the base composition that gives the film its specific functionality.

Product family	Nominal Product thickness Name (µm)		Number o peelable layers	Mounting	Anti microbial function	Optics
Graffiti films	400	GraffitiGard 4PLUS	4	Removable Acrylic PS	NO	Clear, transparant
	400	GraffitiGard 4PLUS EP	4	Removable Acrylic PS	NO	Clear, transparant
	400	GraffitiGard 4PLUS AM	4	Removable Acrylic PS	YES	Clear, transparant

Table 2: Additional product characteristics

GraffitiGard 4PLUS and GraffitiGard 4PLUS AM also following requirementsChemical compositionComply with REACH regulationsReaction to fire
(European Construction Products Directive)EN SBI 13238B-s1, d0Reaction to fireEN 45545R1- HL1/HL2Reaction to fire ASTMASTM E84Class A (or Type I)Volatile Organic Compounds (VOC)EN ISO 16000 2,3 (2011)
and 5,6 (2012)Class A+UV rejectionEN 15752-1 and EN 410>99%





Table 4: Content declarations

All raw materials composed the product and the packaging components are listed in the following table:.

Product components	Weight (%)	Post-consumer material weight (%)	Renewable material weight (%)
Standard product GRAFFITIGARD 4PLUS	100%	0%	0%
PET film	87%	0%	0%
Acrylic adhesive	8%	0%	0%
Coating	0%	0%	0%
Release Liner	5%	0%	0%
Packaging materials	Mass per declared unit (g/m²)	Weight versus the product (%)	
Cardboard box	2,18 g/m²	0,3%	
Cardboard core	2,54 g/m²	0,4%	
LDPE sleeves	0,05 g/m²	0,01%	
Cardboard or HDPE end plug	0,23 g/m²	0,0%	
MDF end plates	0,70 g/m²	O,11%	
Pallet	4,88 g/m ²	0,8%	
Shrink wrap	0,41 g/m ²	O,1%	
Product	Weight kg/m²		
Total product weight	0.636 kg/m²	-	

The products covered in this EPD do not contain any hazardous substance listed in the "Candidate List of Substances of Very High Concern (SVHC) for authorization" version ECHA/NR/23/02 (dated January 2023).

The verifier and the program operator do not make any claim nor have any responsibility of the legality of the product.

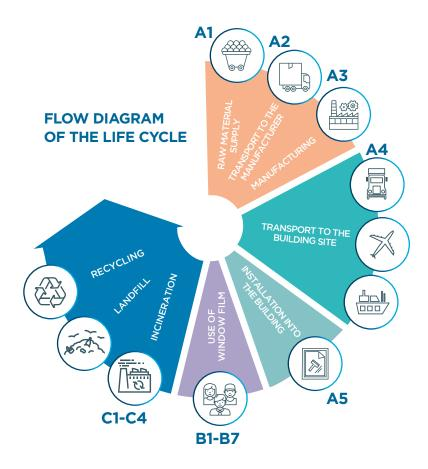


5. LCA calculation information

EPD TYPE DECLARED	Cradle to grave and module D
DECLARED UNIT	1 m² of installed window film
SYSTEM BOUNDARIES	Cradle to grave + Module D = A + B + C +D
REFERENCE SERVICE LIFE (RSL)	The Reference Service Life (RSL) of the windows film product is considered to be 5 years. This is equal to the warranty period, i.e. the amount of time that we recommend our products last for without refurbishment (warranty period). Consider however that the product is intended as sacrificial surface protection. which is outside the warranty.
CUT-OFF RULES	Not applied, all the information is considered. Flows related to human activities such as employee transport are excluded. The construction of plants, production of machines and transportation systems are excluded since the related flows are supposed to be negligible compared to the production of the building product when compared at these systems lifetime level.
ALLOCATIONS	The data for the site has been allocated on the basis of a surface distribution considering that the manufacturing impacts per m ² of product are the same regardless of the product manufactured. The polluter pays as well the modularity principles have been followed.
GEOGRAPHICAL COVERAGE AND TIME PERIOD	Scope includes: Europe and MEA/India Data is collected from one production site in San Diego, USA Data collected for the year 2019. Cradle to grave study. Background data: The databases, thinkstep 8.7 or ecoinvent v.3.6
PRODUCT CPC CODE	36920 - Articles of Plastic n.e.c.
VARIABILITY	Life cycle assessment calculations were carried out to cover the different categories of film families. The variable parameters are the number of layers, the existence of metal sputtering and the weight of each layer. An assessment of the influence of the variations on the overall life cycle results of the films was carried out for the following indicator: Climate change - fossil. The results of the worst case scenario is considered, thus the product used as a reference is GraffitGard 4PLUS.

According to EN 15804:2012+A2:2019, EPDs of construction products may not be comparable if they do not comply with this standard. According to ISO 21930, EPDs might not be comparable if they are from different programmes.

6. Life cycle stages



Product stage, A1-A3

Description of the stage: the product stage of windows film products is subdivided into 3 modules A1, A2 and A3 respectively "Raw material supply", "transport to manufacturer" and "manufacturing".

A1, raw material supply.

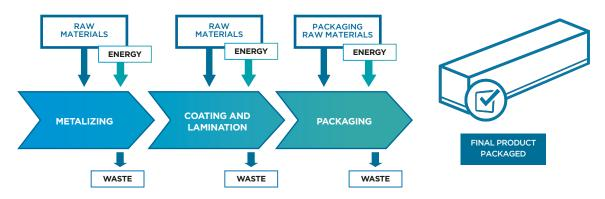
This includes the extraction and processing of all raw materials and energy which occur upstream from the manufacturing process.

A2, transport to the manufacturer.

The raw materials are transported to the manufacturing site. The modelling includes road, boat, plane and/or train transportations of each raw material.

A3, manufacturing.

This module includes the manufacture of products and the manufacture of packaging. The production of packaging material is taken into account at this stage. The processing of any waste arising from this stage is also included.



MANUFACTURING PROCESS FLOW DIAGRAM

Manufacturing in detail:

The films are produced by combining 4 layers of PET films. Each layer is 100 μ m thick and has a mounting adhesive as well as the proprietary GraffitiGard anti-scratch topcoat. These 4 layers are then laminated together to form a single composite film and a liner is applied to first layer of adhesive. The liner protects the adhesive during storage and transportation, and is removed prior to installation.

The product GraffitiGard 4PLUS AM has silver-ions embedded in each of the anti-scratch topcoats.

The packaging is made up of four components: core, sleeve, box, and pad plugs (or end-caps).

The core, a tube made of cardboard, is what the finished film is wrapped around.

The sleeve covers and protects the roll of film, and is made from low density polyethylene (LDPE).

A cardboard box is used to protect the film during transport, handling and storage. The boxes are also labelled with information of product name, type, dimensions and an unique batch number.

Pad plugs (end caps) are made from high density polyethylene (HDPE) or cardboard; there are 2 end caps in each box. The function of the end caps is to keep the roll away from touching the cardboard box and to core to keep the roll stable in the box.

Construction process stage, A4-A5

Description of the stage: the construction process is divided into 2 modules: A4, transport to the building site and A5, installation in the building.

A4, transport to the building site.

This module includes transport from the production gate to the building site. Transport is calculated on the basis of a scenario with the parameters described in the following table. Data is calculated from the arithmetic mean covering all sales destinations in Europe and MEA/India.

PARAMETER	VALUE (expressed per Declared unit)
Fuel type and consumption of vehicle or vehicle type used for transport e.g. long distance truck, boat, etc.	Transport, freight, lorry (mix of EURO 0-6) Transport, freight, sea, container ship Transport, freight, aircraft
Distance	Truck: 2923 km Ship: 8598 km Plane: 2056 km
Capacity utilisation (including empty returns)	Default value from Ecoinvent 3.6 for the 3 mode of transportation (lorry, container ship and aircraft)
Bulk density of transported products	Between 7440 - 3255 m² per pallet
Volume capacity utilisation factor	1 (default)

A5, installation into the building.

The accompanying table quantifies the parameters for installing the product at the building site. All installation materials and their waste processing are included.

PARAMETER	VALUE (expressed per declared unit)
Ancillary materials for installation (specified by materials)	Soap 0.005 kg/m²
Water use	1 kg/m ²
Other resource use	None
Quantitative description of energy type (regional mix) and consumption during the installation process	None
Wastage of materials on the building site before waste processing, generated by the product's installation (specified by type)	Film: 0.03 (5%)
Output materials (specified by type) as results of waste processing at the building site e.g. of collection for recycling, for energy recovering, disposal (specified by route)	Film: 0.03 kg/m ² (5%) to landfill (46% ¹), recycling (15% ¹) and incineration with energy recovery (40% ¹) Cardboard box: 2.18 g/m ² to landfill (69% ²) and recycling (31% ²) Cardboard core: 2.54 g/m ² to landfill (69% ²) and recycling (31% ²) LDPE sleeves: 0.07 g/m ² to landfill (46% ¹), recycling (15% ¹) and incineration with energy recovery (40% ¹) Cardboard or HDPE end plug: 0.23 g/m ² to landfill MDF end plates: 0.70 g/m ² to landfill (69% ²) and recycling (31% ²) Pallet: 4.88 g/m ² to landfill (69% ²) and recycling (31% ²) Shrink wrap: 0.41 g/m ² to landfill (46% ¹), recycling (15% ¹) and incineration with energy recovery (40% ¹) ¹ Data based on OECD (Organisation for Economic Co-operation and Development) ² Data based on European statistic
Direct emissions to ambient air, soil and water	None

Use stage (excluding potential savings), B1-B7

Description of the stage: The use stage, related to the building fabric includes:

B1, use or application of the installed product;

- B2, maintenance;
- B3, repair;
- B4, replacement;
- **B5,** refurbishment;
- B6, operational energy use
- B7, operational water use

The product has a reference service life of 12 years according to the warranty period. This assumes that the product will last in situ with no additional or specific requirements for maintenance, repair, replacement or refurbishment throughout this period. Therefore, it has no impact at this stage.

The water consumption for cleaning the windows is not considered as it is already included in the glass EPD, as requiered of the PCR.

End-of-life stage C1-C4

Description of the stage: This stage includes the next modules:

- C1, de-construction, demolition;
- C2, transport to waste processing;
- C3, waste processing for reuse, recovery and/or recycling;
- C4, disposal, including provision and all transport, provision of all materials, products and related energy and water use.

Description of the scenarios and additional technical information for the end-of-life:

PARAMETER	VALUE (expressed per Declared unit)
Collection process specified by type	46% collected with mixed deconstruction and demolition waste to landfill
Recovery system specified by type	15% to recycling disposal 40% to incineration with recovery of energy
Disposal specified by type	46% to landfill
Assumptions for scenario development (e.g. transportation)	50 km to landfill and incineration 100 km to recycling disposal

Reuse/recovery/recycling potential, D

The scenario is 40% of wastes are incinerated with recovery of energy and 15% of wastes are recycled. The benefits from recovery of energy and recycling are reported on stage D.



7. LCA results

As specified in EN 15804:2012+A2:2019 and also the Product-Category Rules, the environmental impacts are declared and reported using the baseline characterization factors from EC-JRC, available in the next link: https://eplca.jrc.ec.europa.eu/LCDN/developerEF.xhtml. Specific data has been supplied by the plant, and generic data come from GABI and EcoInvent databases. All emissions to air, water, and soil, and all materials and energy used have been included.

All figures refer to a declared unit of 1 m² of installed windows film.

The following results corresponds to the reference product for the family of products in this EPD - namely Graffitgard 4PLUS.

Description of the system boundary (X = Included in LCA, MNA = Module Not Assessed)

	PRODUCT STAGE STAGE STAGE							US	E STA	GE			ENI	D OF LI	BENEFITS AND LOADS BEYOND THE SYSTEM BOUNDARY		
	Raw material supply	Transport	Manufacturing	Transport	Construction- Installation process	Use	Maintenance	Repair	Replacement	Refurbishment	Operational energy use	Operational water use	De-construction demolition	Transport	Waste processing	Disposal	Reuse-recovery
Module	A1	A2	A3	A4	Α5	B1	B2 B3		B4	В5	B5 B6 B		С1	C2	C3	C4	D
Modules declared	x	x	х	x	x	x	x	x	х	х	x	x	x	x	x	x	x
Geography	US	US	US	EU/ MEA/ India	EU/ MEA/ India	-	-	-	-	-	-	-	EU / MEA/ India	EU/ MEA/ India	EU / MEA/ India	EU / MEA/ India	-
Specific data used		>90	% GW	/P- GHC	5	-	-	-	-	-	-	-	-	-	-	-	-
Variation products						-	-	-	-	-	-	-	-	-	-	-	-
Variation sites			One	site		-	-	-	-	-	-	-	-	-	-	-	-

Environmental Impacts

		Product stage	Construc	ction stage			U	se sta	ge			End of life stage				Reuse, Recovery Recycling
	Impacts Indicators		A4 Transport	A5 Installation	B1 Use	B2 Maintenance	B3 Repair	B4 Replacement	B5 Refurbishment	B6 Operational energy use	B7 Operational water use	C1 Deconstruction / demolition	C2 Transport	C3 Waste processing	C4 Disposal	D Reuse, recovery, recycling
	Climate Change [kg CO ₂ eq.]	3,68E+00	8,84E-01	3,04E-01	0	0	0	0	0	0	0	4,00E-04	4,90E-03	2,88E-02	5,55E-01	-5,56E-01
	Climate Change (fossil) [kg CO ₂ eq.]	3,75E+00	8,84E-01	2,73E-01	0	0	0	0	0	0	0	4,00E-04	4,90E-03	2,19E-02	5,55E-01	-5,55E-01
	Climate Change (biogenic) [kg CO ₂ eq.]	-7,18E-02	3,00E-04	2,39E-02	0	0	0	0	0	0	0	2,58E-06	2,27E-06	6,90E-03	3,15E-05	-4,00E-04
	Climate Change (land use change) [kg CO_2 eq.]	2,11E-03	2,00E-04	7,40E-03	0	0	0	0	0	0	0	5,65E-07	1,88E-06	2,45E-05	3,10E-06	-2,00E-04
\bigcirc	Ozone depletion [kg CFC-11 eq.]	5,56E-07	1,97E-07	4,01E-08	0	0	0	0	0	0	0	2,50E-11	1,09E-09	2,77E-09	1,58E-09	-3,60E-08
3	Acidification terrestrial and freshwater [Mole of H+ eq.]	1,45E-02	6,10E-03	1,20E-03	0	0	0	0	0	0	0	1,79E-06	2,85E-05	1,00E-04	1,00E-04	-1,70E-03
	Eutrophication freshwater [kg P eq.]	1,17E-04	3,88E-06	6,58E-06	0	0	0	0	0	0	0	2,59E-08	4,96E-08	6,05E-07	1,23E-07	-9,64E-06
	Eutrophication freshwater [kg (PO4)3 eq.]	1,86E-04	1,19E-05	2,02E-05	0	0	0	0	0	0	0	7,94E-08	1,52E-07	1,86E-06	3,78E-07	-2,96E-05
	Eutrophication marine [kg N eq.]	2,59E-03	2,00E-03	3,00E-04	0	0	0	0	0	0	0	2,57E-07	1,01E-05	3,73E-05	9,72E-05	-3,00E-04
	Eutrophication terrestrial [Mole of N eq.]	2,86E-02	2,22E-02	3,10E-03	0	0	0	0	0	0	0	2,90E-06	1,00E-04	3,00E-04	6,00E-04	-3,40E-03
	Photochemical ozone formation - human health [kg NMVOC eq.]	1,05E-02	5,90E-03	9,00E-04	0	0	0	0	0	0	0	8,31E-07	3,17E-05	1,00E-04	2,00E-04	-1,20E-03
	Resource use, mineral and metals [kg Sb eq.] $\ensuremath{^{1}}$	4,53E-05	7,23E-06	2,64E-06	0	0	0	0	0	0	0	1,09E-08	1,25E-07	4,52E-07	1,19E-07	-5,53E-06
	Resource use, energy carriers [MJ] ¹	8,14E+01	1,26E+01	4,84E+00	0	0	0	0	0	0	0	5,90E-03	7,55E-02	3,87E-01	1,48E-01	-1,10E+01
C	Water scarcity [m ³ world equiv.] ¹	2,02E+00	3,22E-02	1,72E-01	0	0	0	0	0	0	0	4,33E-02	4,00E-04	6,90E-03	3,60E-03	-1,72E-01

¹ The results of this environmental impact indicator shall be used with care as the uncertainties of these results are high or as there is limited experience with the indicator.

Resources Use

		Product stage	Construct	ction stage Use stage									End of life stage				
	Resources Use indicators		A4 Transport	A5 Installation	B1 Use	B2 Maintenance	B3 Repair	B4 Replacement	B5 Refurbishment	B6 Operational energy use	B7 Operational water use	C1 Deconstruction / demolition	C2 Transport	C3 Waste processing	C4 Disposal	D Reuse, recovery, recycling	
*	Use of renewable primary energy (PERE) [MJ]	3,71E+00	8,14E-02	2,98E-01	0	0	0	0	0	0	0	6,00E-04	9,00E-04	1,55E-02	2,60E-03	-2,15E-01	
*	Primary energy resources used as raw materials (PERM) [MJ]	1,62E-01	0	6,00E-03	0	0	0	0	0	0	0	0	0	0	0	0	
8	Total use of renewable primary energy resources (PERT) [MJ]	3,87E+00	8,14E-02	3,04E-01	0	0	0	0	0	0	0	6,00E-04	9,00E-04	1,55E-02	2,60E-03	-2,15E-01	
O	Use of non-renewable primary energy (PENRE) [MJ]	6,72E+01	1,26E+01	4,24E+00	0	0	0	0	0	0	0	5,90E-03	7,55E-02	2,53E+00	1,48E-01	-1,09E+01	
O	Non-renewable primary energy resources used as raw materi- als (PENRM) [MJ]	1,42E+01	о	6,00E-01	0	0	0	0	0	0	0	о	о	-2,15E+00	0	-9,81E-02	
Ö	Total use of non-renewable primary energy resources (PEN- RT) [MJ]	8,14E+01	1,26E+01	4,85E+00	0	0	0	0	0	0	0	5,90E-03	7,56E-02	3,87E-01	1,48E-01	-1,10E+01	
6	Input of secondary material (SM) [kg]	0	0	0	0	0	0	0	0	0	0	0	0	0	0	0	
8	Use of renewable secondary fuels (RSF) [MJ]	0	0	0	0	0	0	0	0	0	0	0	0	0	0	0	
O	Use of non-renewable secondary fuels (NRSF) [MJ]	0	0	0	0	0	0	0	0	0	0	0	0	0	0	0	
0	Use of net fresh water (FW) [m ³]	4,71E-02	7,00E-04	4,00E-03	0	0	0	0	0	0	0	1,00E-03	9,04E-06	0,0002	8,34E-05	-4,00E-03	

Output flows & Waste Category

		Product stage	Constructi	on stage			L	Jse sta	age				D Reuse, recovery, recycling			
	Output Flows and Waste Category	A1 / A2 / A3	A4 Transport	A5 Installation	B1 Use	B2 Maintenance	B3 Repair	B4 Replacement	B5 Refurbishment	B6 Operational ener- gy use	B7 Operational water use	C1 Deconstruction / demolition	C2 Transport	C3 Waste processing	C4 Disposal	D Reuse, recovery, recycling
	Hazardous waste disposed (HWD) [kg]	2,42E-02	3,19E-05	1,20E-03	0	0	0	0	0	0	0	3,23E-09	1,88E-07	5,91E-07	6,06E-07	-1,48E-05
	Non-hazardous waste disposed (NHWD) [kg]	1,46E+00	2,98E-01	1,04E-01	0	0	0	0	0	0	0	2,00E-04	5,30E-03	2,88E-02	3,39E-01	-1,39E-01
Ŵ	Radioactive waste disposed (RWD) [kg]	8,41E-05	8,77E-05	9,44E-06	0	0	0	0	0	0	0	2,10E-08	4,87E-07	1,29E-06	5,57E-07	-7,42E-06
6	Components for re-use (CRU) [kg]	0	0	0	0	0	0	0	0	0	0	0	0	0	0	0
	Materials for Recycling (MFR) [kg]	3,08E-02	0	9,50E-03	0	0	0	0	0	0	0	0	0	9,33E-02	0	0
6	Material for Energy Recovery (MER) [kg]	0	0	0	0	0	0	0	0	0	0	0	0	0	0	0
	Exported electrical energy (EEE) [MJ]	0	0	0	0	0	0	0	0	0	0	0	0	0	0	0
6	Exported thermal energy (EET) [MJ]	0	0	0	0	0	0	0	0	0	0	0	0	0	0	0

Additional voluntary indicators from EN 15804 (according to ISO 21930:2017)

	Product stage	Construction stage		Use stage				End of life stage				D Reuse, recovery, recycling			
	A1 / A2 / A3	A4 Transport	A5 Installation	B1 Use	B2 Maintenance	B3 Repair	B4 Replacement	B5 Refurbishment	B6 Operational energy use	B7 Operational water use	C1 Deconstruction / demolition	C2 Transport	C3 Waste processing	C4 Disposal	D Reuse, recovery, recycling
Climate Change [kg CO ₂ eq.] ¹	3,75E+00	8,84E-01	2,73E-01	0	0	0	0	0	0	0	4,00E-04	4,90E-03	2,19E-02	5,55E-01	-5,55E-01

¹ The indicator includes all greenhouse gases included in GWP-total but excludes biogenic carbon dioxide uptake and emissions and biogenic carbon stored in the product. This indicator is thus almost equal to the GWP indicator originally defined in EN 15804:2012+A1:2013.

Information on biogenic carbon content

		Product stage
	Biogenic Carbon Content	A1 / A2 / A3
(Biogenic carbon content in product [kg]	0,00E+00
(Biogenic carbon content in packaging [kg]	5,60E-03

Note: 1 kg biogenic carbon is equivalent to 44/12 kg CO_{γ}

The product does not contain any quantity of biogenic carbon. Regarding packaging, wooden pallets, cardboard core, cardboard box and MDF end plates production is accounted for.

8. LCA results interpretation

The following figure refers to a declared unit of 1 m^2 of installed windows film of the reference product for the family of products in this EPD – namely GraffitGard 4PLUS.



[1] This indicator corresponds to the abiotic depletion potential of fossil resources.

[2] This indicator corresponds to the totla use of primary energy.

[3] This indicator corresponds to the use of net fresh water.

[4] This indicator corresponds to the sumo f hazardous, non-hazardous and radioactive waste disposed.

Global Warming Potential (Climate Change) (GWP)

For GWP, the majority of contribution to this environmental impact is from the production modules (A1 – A3). This is primarily because the sources of greenhouse gas emissions are predominant in this part of the life cycle. CO2 emissions are generated upstream from the production of electricity and is also released on site by the combustion diesel and natural gas. Other sections of the life cycle also contribute to the GWP. However, the production modules contribute to over 65% of the contribution. Emissions from waste disposal in A5 (disposal after installation) and C (transport and disposal at the end of life) generate the second highest percentage of greenhouse gas emissions.

Non-renewable resources consumptions

The consumption of non – renewable resources is once more found to have the highest value in the production modules. Due to diesel and natural gas consumption within the factory. For non – renewable fuels such as coal and oil are used to generate electricity during manufacturing. The contribution to this impact from the other modules is very small and primarily due to the non – renewable resources consumed during installation.

Energy Consumptions

Modules A1 – A3 have the highest contribution to total energy consumption. Energy is consumed in the form of electricity, diesel and natural gas during the manufacturing process.

9. Additional information

Additional information on VOC indoor emission during the use stage

Based on the test conducted, Solar Gard window film products meet the requirements for VOC's according to the standards.

Additional information on emission on soil and water during the use stage

Without object as test is not conducted.

Declaration of additional scenario information in A4

The transport to the market (A4) on this EPD is calculated based on average distance that covers all the countries in Europe and in MEA/India.

Additional information is given in the table below regarding distances to other relevant markets and calculation factors for converting A4 to the specific market. Impact figures for A4 shall be multiplied by the multiplication factor in table 5.

Table 5

Details on multiplication factor due transport for different geographies:

Country		Multiplication factor		
	Truck	Ship	Plane	
Europe & MEA/India	2923	8682	1972	1
Austria	2855	8330	1854	0,95
Baltics	4085	8330	1809	1,06
Bahrain (ME)	925	6412	9269	3,16
Belgium	2119	8330	1809	0,86
Denmark	2995	8330	1809	0,95
Egypt	2675	13110	0	0,36
Finland	4435	8330	1809	1,10
Germany	2625	8330	1809	0,91
Hungary	3090	8330	1854	0,98
Ireland	2495	8330	1809	0,90
India (North)	2781,2	14196	2900	1,33
India (South, East & Central)	931,2	14196	2900	1,14
India (west)	1681,2	14196	2900	1,22
Italy	3272	8330	1809	0,98
KSA (ME)	2282	9702	4023	1,61
Kuwait (ME)	908	6493	9008	3,08
Luxembourg	2335	8330	1809	0,88
Norway	3470	8330	1809	1,00
Poland	3285	8330	1809	0,98
Portugal	4035	8330	1809	1,06
Qatar (ME)	275	6736	9357	3,13
Romania	3711	8330	1854	1,04
South Africa	4218	14490	0	0,53
Spain	2935	8330	1809	0,95
Sweden	3511	8330	1809	1,00
Switzerland	2779	8330	1854	0,94
Turkey	2310	8330	1809	0,88
UAE (ME)	1817	13256	4026	1,59
United Kingdom	2536	8330	1809	0,90

Electricity description

TYPE OF INFORMATION	DESCRIPTION
Location	Representative of Electricity purchased by Saint-Gobain Solar Gard (US)
Geographical representativeness description	Split of energy sources of electricity grid mix in Western Electricity Coordinating Council, WECC (US) - natural gas: 31% - hydro: 24.63% - lignite: 14.79% - hard coal: 9,15% - wind: 7.25% - nuclear: 8.64% - geothermal: 2.21% - biomass: 0.94% - biogas: 0.45% - solar PV: 0.3% - solar thermal: 0.1% - oil: 0.1%
Reference year	2019
Type of data set	Cradle to gate from Ecoinvent 3.6 database
Source	Ecoinvent database from International Energy Agency - 2019
CO ₂ emissions (EN15804+A2 Climate Change - fossil)	0.42 kg CO₂ eq. / kWh

Data quality

Inventory data quality is judged by geographical, temporal, and technological representativeness. To cover these requirements and to ensure reliable results, first-hand industry data crossed with LCA background datasets were used. The data was collected from internal records and reporting documents. After evaluating the inventory, according to the defined ranking in the LCA report, the assessment reflects good inventory data quality.

Geographical rating	Temporal rating	Technology Rating
2,3	2,0	2,0

10. Deutsche Zusammenfassung

Zum Unternehmen Solar Gard

Solar Gard baut auf fast 50 Jahre Erfahrung in der Entwicklung und Herstellung von Flachglasfolien und ist in mehr als 90 Ländern vertreten.

Solar Gard ist ein führendes Unternehmen im Bereich patentierter Technologien für Sonnenschutz unter anderem Schutzfolien für Wohngebäude und für Geschäftsgebäude sowie Fahrzeuge und öffentliche Verkehrsmittel. Solar Gard wurde Teil von Saint-Gobain 2011.

Produktbeschreibung

Name des Produkts / der Produktfamilie und der vertretende Hersteller in der forliegenden

Umweltproduktdeklaration (EPD): Solar Gard mehrschichtigen Oberflachenschutzfolien (Kratzschutz & Anti-Graffiti-/Anti Vandalismus Folien) mit ein Nennstärke bis zu 16 mil (400 μm). Die Schicht (in diesem Fall, 4 Schicht) sind separat abziehbar sind. Die Folien sind hergestellt im Solar Gard Werk in San Diego, USA.

Alle in dieser Umweltproduktdeklaration (EPD) aufgeführten Produkte erfüllen die Anforderungen nach DIN EN 15752-1 "Glas im Bauwesen - Selbstklebende Polymerfolie - Teil 1: Begriffe und Anforderungen".

Die Produkte sind laut ICS einzuordnen unter 83.140.10 "Folien und Platten". Nach der Zentralen Gütersystematik der Vereinten Nationen mit Sitz in New York von 2015 gehören diese Produkte zum Bereich "Tafeln, Platten, Folien, Filme, Bänder, Streifen und andere Flacherzeugnisse, selbstklebend, aus Kunststoffen" 3919 (HS 2007) bzw. 36920 (CPC2), 2220 (ISIC 4).

Insgesamt umfasst diese EPD 3 mehrschichtigen Oberflachenschutzfolien (Kratzschutz & Anti-Graffiti-/Anti Vandalismus Folien). Das Referenzprodukt für die in der EDP erfassten Produkte ist Solar Gard Graffitigard 4 PLUS (als Rollenware, in einer Breite von 1,52 m (60") und einer Länge von 30,5 m (100 ft.)). Die Abweichungen zwischen den in der EPD erfassten Produkten und dem Referenzprodukt Solar Gard Graffitigard 4 PLUS bleibt in einem Bereich von ±10%, wie in den Produkt-Kategorieregeln (PCR) gefordert.

Details zur Berechnung der Ökobilanz (LCA)

- Deklarierte Einheit: 1m² des verlegten Produkts
- Systemgrenzen: die vorliegende Studie deckt alle Ökobilanzen des Produkts ab, "von der Wiege bis zur Bahre", einschließlich Modul D.
- Referenz-Lebensdauer: die Referenz-Lebensdauer (RSL) des Fensterfolienprodukts wird auf 5 Jahre gelegt.
- Geographischer Erfassungsbereich und Zeitraum: geographisch werden Europa, der Mittlere Osten und Afrika, sowie Indien abgedeckt. Die verwendeten Produktionsdaten sind für das Jahr 2019 einer Produktionsstelle, nämlich das Werk in San Diego, USA.

Kontakt

Peter.Staelens@saint-gobain.com und Patricia.JimenezDiaz@saint-gobain.com.

LCA Ergebnisse

Wie in EN 15804:2012+A2:2019 und den Produkt-Kategorieregeln festgelegt, werden die Umwelteinflüsse anhand der Basisfaktoren der Gemeinsamen Forschungsstelle (JCR) der Europäischen Kommission festgelegt. Diese findet man unter dem folgenden Link: https://eplca.jrc.ec.europa.eu/LCDN/developerEF.xhtml. Spezifische Daten wurden durch die Anlage ermittelt. Generische Daten stehen zur Verfügung aus den Datenbanken der GABI und Ecoinvent. Sämtliche Emissionen in die Luft, ins Wasser und den Grundboden sowie alle genutzten Materialien und Energieverbräuche wurden ebenfalls erfasst.

Sämtliche Zahlen beziehen sich auf den ausgewiesenen Bereich von 1m² der montierten Fensterfolie.

Die Tabellen im Abschnitt 7 " LCA results" beziehen sich auf das Referenzprodukt der Produktfamilie in dieser EPD – d.h. Solar Gard Graffitigard 4 PLUS. Beschreibung der Systemgrenze (X = in LCA erfasst, MNA = Modul nicht bewertet)

11. Acronyms

ACRONYM	EXPLANATION			
A (%)	Reflection of solar energy			
ADP fossil [MJ]	Resource use, energy carriers [MJ]			
ADP Min&Met [kg Sb eq.]	Resource use, mineral and metals [kg Sb eq.]			
AP [Mole of H+ eq.]	Acidification terrestrial and freshwater [Mole of H+ eq.]			
BREAK - kg/cm	Break resistance			
BREEAM	Building Research Establishment Environmental Assessment Method			
E	Emissivity			
ELONG	Elongation			
EN 12600	Humain impact			
EN 12600	European norm Impact test			
EN 356	Intrusion resistance			
EN 356	European norm for Intrusion test			
EP freshwater [kg P eq.]	Eutrophication freshwater [kg P eq.]			
EP freshwater [kg PO4 eq]	Freshwater [kg PO4 eq]			
EP marine [kg N eq.]	Eutrophication marine [kg N eq.]			
EP terrestrial [Mole of N eq.] EWFA	Eutrophication terrestrial [Mole of N eq.]			
FR (%)	The International Window Film Association Fade reduction coefficient			
G	Solar heat gain coefficient (G-value)			
G GL (%)	Solar heat gain coefficient (G-value) Glare Reduction			
GWP-biogenic [kg CO, eq.]	Climate Change (biogenic) [kg CO ₂ eq.]			
GWP-fossil [kg CO, eq.]	Climate Change (biogenic) [kg CO_2 eq.]			
GWP-Lulu [kg CO, eq.]	Climate Change (lossil) [kg CO_2 eq.] Climate Change (land use change) [kg CO_2 eq.]			
GWP-total [kg CO, eq.]	Climate Change (kand use change) [kg CO_2 eq.]			
HDPE	High Density Polyethylene			
IGU	Insulated Glass Unit			
IRER (%)	IR Energy Rejection @780-2500nm			
ISO 16933, GSA, ASTM; INERIS	Explosion (bomb blast) tests			
LDPE	Low Density Polyethylene			
LEED	Leadership in Energy and Environmental Design			
Low-E film	Window film with considerably reduced emissivity allowing to improve the U-value of the glass it is applied on			
ODP [kg CFC-11 eq.]	Ozone depletion [kg CFC-11 eq.]			
PCOP [kg NMVOC eq.]	Photochemical ozone formation - human health [kg NMVOC eq.]			
PCR	Product Category Rule(s)			
PEEL - g/cm	Peel resistance			
PS	Pressure sensitive			
PUNC - kg	Puncture resistance			
R (%)	Absorption of solar energy			
REACH	Registration, Evaluation, Authorisation and Restriction of Chemicals			
Re/Ri (%)	Visible light Reflectance Exterior/Interior			
SC SHGR (%)	Shading Coefficient			
SIGR (%)	Solar heat gain reduction Selective IR Energy Rejection @280-2500nm			
SSI	Light to solar heat gain ratio (VLT/SHGC)			
Tdw (%)	Fading factor (Tdw-ISO @300-700nm)			
TEAR - kg	Tear resistance			
Tnom / T(Qm)	Nominal thickness			
VLT (%)	Visible Light Transmittance			
TR (%)	Transmittance of solar energy			
TS - kg/cm	Tensile strength			
TSER (%)	Total solar energy rejected			
TSER (%) -60°	Total solar energy rejected @60º angle			
U (W/m K)	Winter U-factor (W/m ² °C)			
U Red (%)	Fade reduction coefficient			
UV (%)	UV Blocked @300-380nm			
WDP [m world equiv.]	Water scarcity [m ³ world equiv.]			
YIELD - kg/cm	Tensile strangth (5% elongation)			

12. References

EPD International (2017) General Program Instructions for the International EPD® System. Version 3.0, dated 2017-12-11. www.environdec.com.

The International EPD System PCR 2019:14 (EN 15804: A2). Construction products and Construction services, (1.11)

EN 15804:2012+A2:2019 Sustainability of construction works – Environmental product declarations – Core rules for the product category of construction products

ISO 21930:2007 Sustainability in building construction – Environmental declaration of building products

ISO 14025:2006 Environmental labels and declarations – Type III environmental declarations – Principles and procedures

ISO 14040:2006 Environmental management. Life cycle assessment. Principles and framework

ISO 14044:2006 Environmental management. Life cycle assessment. Requirements and guidelines

European Chemical Agency, Candidate List of substances of very high concern for Authorization. http://echa.europa.eu/chem_data/authorisation_process/candidate_list_table_en.asp

The general program instructions (GPI) for the international EPD® (version 3.01: 2021)

LCA report Information for the environmental product declaration of windows films, Saint-Gobain Solar Gard, version 1, October 2022

Saint-Gobain INTEGRATED ANNUAL REPORT 2021 and 2022 (available on Saint-Gobain social media channels)

Saint-Gobain UNIVERSAL REGISTRATION DOCUMENT 2021 including the annual financial report, available on www.saint-gobain.com

Saint-Gobain annual report 2021 "Living Better' available on www.saint-gobain.com

Information on E-film software https://energyplus.net/





SAINT-GOBAIN

Saint-Gobain Innovative Materials Belgium SA/NV - Solar Gard HQ : Avenue Einstein 6 1300 Wavre, Belgium Offices : Karreweg 18 9870 Zulte, Belgium Tel: +32 (0)9 240 95 66 E-mail: solargard.eu@saint-gobain.com

PDF0141ARCH-EPDINT 04/23 © Copyright 2023, Saint-Gobain Performance Plastics and/or its affiliates. All rights reserved • www.solargard.com



About Saint-Gobain Solar Gard®

Solar Gard is a world leader in patented technologies for solar control and protective window films for buildings and vehicles. As the "Thin Films" division of the global glass and building technology group Saint-Gobain – a company that originated more than 350 years ago with the Hall of Mirrors in the Palace of Versailles – Solar Gard builds on decades of experience in the development and production of window film. The Solar Gard product range provides solutions for upgrading and improving glass in vehicles, homes and large buildings for the comfort and protection of passengers, residents, visitors and employees. Follow Solar Gard on Facebook, Twitter and Instagram. #SolarGard